Pelvic Imaging for Rectal Cancer MRI & Anorectal Ultrasound

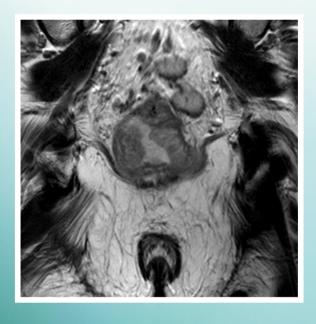
28th May 2016 Saturday

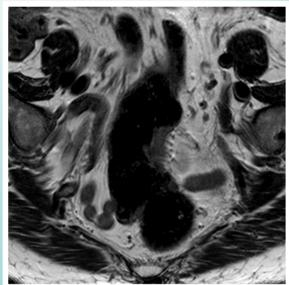
Venue update

Seminar Room I, 2/F, Lui Che Woo Clinical Sciences Building Prince of Wales Hospital, Shatin, Hong Kong

HIGHLIGHTS

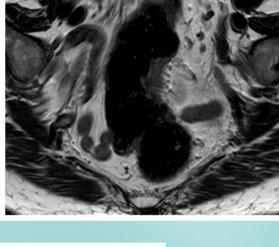
- Optimizing MRI and anorectal ultrasound technique
- Assessing local staging, vascular invasion and mesorectal margin
- Restaging for post neoadjuvant treatment and recurrent disease
- Interactive case based learning and discussion

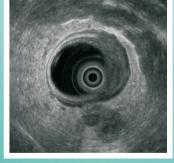






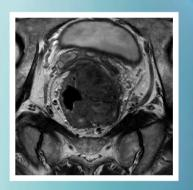
















Prof Simon SM NG Dr Esther MF WONG Dr Carmen CM CHO Dr Dennis KY NGO Dr Simon CHU

Registration Fee: HKD500

CME Accreditation

CONTACT Ms Ivv Yue Tel: 2632 1495

Email: ivyyue@surgery.cuhk.edu.hk